

### EchoLife HG8245A/HG8245H/HG8240A/HG8045A/HG8247H Gateway ONT V300R013C00

# **Product Description**

lssue 02 Date 2013-09-27

HUAWEI

HUAWEI TECHNOLOGIES CO., LTD.

#### Copyright © Huawei Technologies Co., Ltd. 2013. All rights reserved.

No part of this document may be reproduced or transmitted in any form or by any means without prior written consent of Huawei Technologies Co., Ltd.

#### **Trademarks and Permissions**

and other Huawei trademarks are trademarks of Huawei Technologies Co., Ltd.

All other trademarks and trade names mentioned in this document are the property of their respective holders.

#### Notice

The purchased products, services and features are stipulated by the contract made between Huawei and the customer. All or part of the products, services and features described in this document may not be within the purchase scope or the usage scope. Unless otherwise specified in the contract, all statements, information, and recommendations in this document are provided "AS IS" without warranties, guarantees or representations of any kind, either express or implied.

The information in this document is subject to change without notice. Every effort has been made in the preparation of this document to ensure accuracy of the contents, but all statements, information, and recommendations in this document do not constitute a warranty of any kind, express or implied.

### Huawei Technologies Co., Ltd.

- Address: Huawei Industrial Base Bantian, Longgang Shenzhen 518129 People's Republic of China
- Website: http://www.huawei.com
- Email: support@huawei.com

# **About This Document**

# **Product Version**

The following table lists the product versions related to this document.

Product Name	Product Version
EchoLife HG8245A/HG8245H/HG8240A/HG8045A	V300R013C00

## Overview

GPON terminal EchoLife ONT is an indoor optical network terminal (ONT) designed for home users. This document provides the appearance, key features, and technical specifications of the ONT, which helps you know the ONT quickly.

#### 

Each ONT supports different types and counts of ports. Contents in this document may not be supported by all ONTs. For differences between ONTs, see 1.3 Specifications Differences Between Different Product Models.

# **Symbol Conventions**

The following symbols may be found in this document. They are defined as follows:

Symbol	Description
	<b>DANGER</b> indicates a hazard with a high level or medium level of risk which, if not avoided, could result in death or serious injury.
	<b>WARNING</b> indicates a hazard with a low level of risk which, if not avoided, could result in minor or moderate injury.
	<b>CAUTION</b> indicates a potentially hazardous situation that, if not avoided, could result equipment damage, data loss, performance degradation, or unexpected results.
©⊐ TIP	Indicates a tip that may help you solve a problem or save

Symbol	Description		
	your time.		
	Provides additional information to emphasize or supplement important points of the main text.		

# **Change History**

Changes between document issues are cumulative. Therefore, the latest document issue contains all changes made in previous issues.

#### Issue 02 (2013-09-27)

Compared with issue 01 (2013-08-08), this issue has the following changes:

Added topics:

- 1.4.1 HG8247H
- 3.2 Quality CATV Service Transmission
- 4.5 CATV Port Specifications

Modified topics:

- 1.2 Network Applications
- 1.3 Specifications Differences Between Different Product Models

#### Issue 01 (2013-08-08)

This is the first official release for the V300R013C00 version.

# Contents

About This Document	ii
1 Introduction	1
1.1 Product Positioning	1
1.2 Network Applications	1
1.3 Specifications Differences Between Different Product Models	2
1.4 Product Overview	4
1.4.1 HG8247H	4
1.4.2 HG8245H	10
2 Product Functions and Features	17
3 Product Highlights	19
3.1 Comprehensive Triple Play Service	19
3.2 Quality CATV Service Transmission	
3.3 Secure and Reliable Wi-Fi Access	
3.4 Convenient Home Network Attached Storage and File Sharing Services	21
3.5 Secure and Powerful Gateway Functions	
3.6 Convenient Automatic Provisioning, Maintenance, and Management of the Remote Service	
4 Port Specifications	23
4.1 GPON Port Specifications	23
4.2 FE Port Specifications	24
4.3 GE Port Specifications	24
4.4 POTS port	25
4.5 CATV Port Specifications	25
4.6 USB Port	
4.7 Wireless Network Access	



- 1.1 Product Positioning
- 1.2 Network Applications
- 1.3 Specifications Differences Between Different Product Models

This topic introduces the specification differences between ONTs in V300R013C00, specifically, features supported by different ONTs.

1.4 Product Overview

This topic introduces the appearances, ports, and LEDs of ONTs in V300R013C00.

# **1.1 Product Positioning**

EchoLife GPON terminal V300R013C00 is an indoor optical network terminal (ONT) designed for home users. Its upper shell adopts the natural heat dissipation material, and its optical port adopts the dust-proof design with a rubber plug. The ONT is eye-pleasing and energy-efficient. It can be deployed on a workbench or mounted on a wall, meeting users' deployment requirements in different scenarios.

The ONT provides the more convenient and efficient remote management function. It supports the TR-069 and ONT Management and Control Interface (OMCI) protocols and manages all home terminals in a unified manner, implementing remote fault diagnosis, service provisioning, and performance statistics.

By using the Gigabit-capable Passive Optical Network (GPON) technology, the ONT provides a high-speed data channel through a single optical fiber with an upstream rate of 1.244 Gbit/s and a downstream rate of 2.488 Gbit/s. In this way, you can enjoy the high-speed data service, quality voice service, and superior video service.

# **1.2 Network Applications**

As a network terminal, the ONT is deployed at the GPON access layer and connects the home user to the Internet through the optical upstream port.

Figure 1-1 shows the position of the ONT on a network.

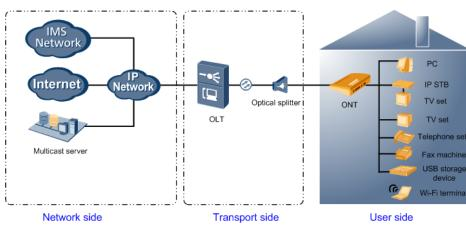


Figure 1-1 Network topology of the ONT

- In the upstream direction, the ONT is connected to the optical splitter and the networkside OLT through the passive optical network (PON) port, namely the OPTICAL port, to provide the integrated access service.
- In the downstream direction, the ONT is connected to various terminals through the abundant LAN-side ports, implementing the triple play service.
  - Ethernet ports, which can be connected to terminals such as the PC, STB, and video phone to provide the high-speed data and video services.

#### 

Each Ethernet port allows only 1 user access.

 TEL ports, which can be connected to the telephone set or fax machine to provide the superior and cost-effective voice over IP (VoIP), fax over IP (FoIP), and modem over IP (MoIP) services.

#### 

Each TEL port allows only 1 user access.

- Wi-Fi, which can be connected to a Wi-Fi terminal through wireless connection to provide a secure and reliable high-speed wireless network.

#### 

Each ONT is concurrently connected to 6 Wi-Fi terminals as recommended.

- USB port, which can be connected to a USB storage device to provide convenient home network attached storage and file sharing services.

# **1.3 Specifications Differences Between Different Product Models**

This topic introduces the specification differences between ONTs in V300R013C00, specifically, features supported by different ONTs.

Item	HG8247H	HG8245A	HG8245H	HG8240A	HG8045A
Ethernet Access	4xGE	4xFE	4xGE	4xFE	4xFE

Item	HG8247H	HG8245A	HG8245H	HG8240A	HG8045A
Voice Access	2xPOTS	2xPOTS	2xPOTS	2xPOTS	No
CATV	Yes	No	No	No	No
WLAN Access	Yes	Yes	Yes	No	Yes
USB	Yes	Yes	Yes	No	No
3.3 Secure and Reliable Wi-Fi Access	Yes	Yes	Yes	No	Yes
3.2 Quality CATV Service Transmissio n	Yes	No	No	No	No
3.4 Convenient Home Network Attached Storage and File Sharing Services	Yes	Yes	Yes	No	No
4.2 FE Port Specificatio ns	No	Yes	No	Yes	Yes
4.3 GE Port Specificatio ns	Yes	No	Yes	No	No
4.4 POTS port	Yes	Yes	Yes	Yes	No
4.5 CATV Port Specificatio ns	Yes	No	No	No	No
4.6 USB Port	Yes	Yes	Yes	No	No
4.7 Wireless Network Access	Yes	Yes	Yes	No	Yes

#### 

- In the preceding table, Yes indicates that the feature is supported while No indicates not supported.
- The preceding table lists only differences supported by products.

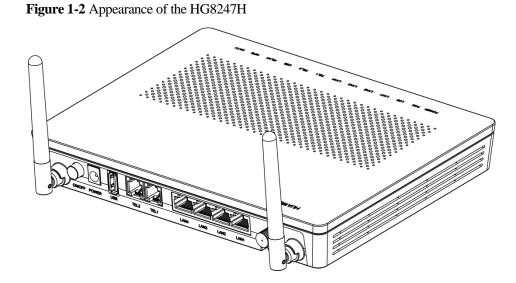
# **1.4 Product Overview**

This topic introduces the appearances, ports, and LEDs of ONTs in V300R013C00.

#### 1.4.1 HG8247H

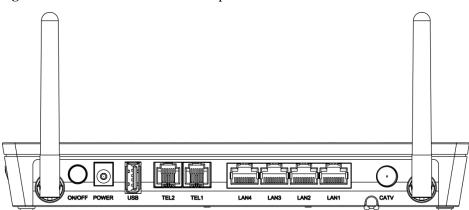
Introduced the appearance, interfaces, LEDs, and device parameters of the HG8247H.

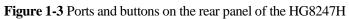
#### Appearance



#### **Port/Button**

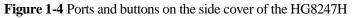
Figure 1-3 and Figure 1-4 show the ports on the rear panel and side panel of the HG8247H respectively.





**Table 1-1** Description of ports and buttons on the rear panel of the HG8247H

Port/Button	Function
ON/OFF	Indicates the power button. It is used to power on or power off the device.
POWER	Indicates the power port, used to connect to the power adapter or backup battery unit.
USB	Indicates USB host port, used to connect to USB storage devices.
TEL1-TEL2	Indicates VoIP telephone ports (RJ-11), used to connecting to the ports on telephone sets.
LAN1-LAN4	Indicates auto-sensing 10/100/1000M Base-T Ethernet ports (RJ-45), used to connect to PCs or IP set-top boxes (STBs).
CATV	Indicates an RF port, used to connect to a TV set.



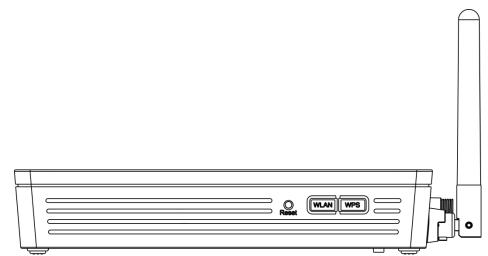
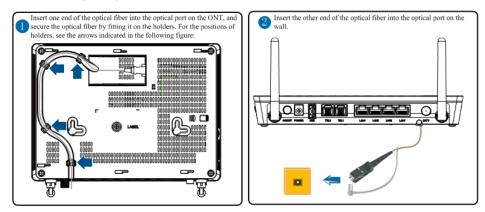


Table 1-2 Description of ports and buttons on the side cover of the HG8247H

Port/Button	Function	
Reset	Indicates the reset button. Press the button for a short time to reset the device; press the button for a long time (longer than 10s) to restore the device to the default settings and reset the device.	
WLAN	Indicates the WLAN button, used to enable or disable the WLAN function.	
WPS	Indicates the WLAN protected setup.	

The HG8247H has a fiber management tray. Figure 1-5 shows the optical fiber routing.

Figure 1-5 Optical ports on the HG8247H



Port/Button	Function
OPTICAL	Indicates an optical port. The optical port is equipped with a rubber plug and is connected to an optical fiber for upstream transmission. The type of the optical connector connected to the OPTICAL port is SC/APC.

 Table 1-3 Description of optical ports on the HG8247H

#### LEDs

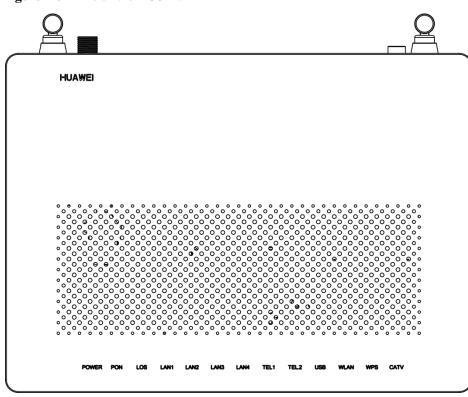


Figure 1-6 LEDs on the HG8247H

 Table 1-4 Indications of the LEDs on the HG8247H

LED	Description	Status	Description
	, CATV port LED	Steady on	The CATV function is enabled and CATV signals are received.
CATV		Off	The CATV function is disabled or CATV signals are not received.
WPS	WPS LED	Steady on	The WPS function is enabled.

1 Introduction

LED	Description	Status	Description
		Blinking	A Wi-Fi terminal is accessing the system.
		Off	The WPS function is disabled.
		Steady on	The WLAN function is enabled.
WLAN	WLAN LED	Blinking	Data is being transmitted on the WLAN port.
		Off	The WLAN function is disabled.
		Steady on	The USB port is connected and is working in the host mode, but no data is transmitted.
USB	USB port LED	Blinks quickly (twice per second)	Data is being transmitted on the USB port.
		Off	The system is not powered on or the USB port is not connected.
TEL1-TEL2	Voice telephone port	Steady on	The HG8247H is registered with the softswitch but no service flows are transmitted.
		Blinking	Service flows are transmitted.
	LED		The HG8247H is not powered on or fails to be registered to the softswitch.
		Steady on	The Ethernet connection is in the normal state.
LAN1–LAN4	Ethernet port LED	Blinking	Data is being transmitted on the Ethernet port.
		Off	The Ethernet connection is not set up.
LOS	Connection LED	See Table 1-5.	
PON	Authentication LED	See Table 1-5.	
POWER	Power supply	Steady on	The device is powered on.
FUWEK	LED	Off	The power supply is cut off.

N	LED Status		
No.	PON LOS Description	Description	
1	Off	Off	The ONT is disabled by the OLT.
2	Blinks quickly (twice per second)	Off	The ONT is attempting to set up a connection to the OLT.
3	Always on	Off	The connection between the ONT and the OLT is set up.
4	Off	Blinks slowly (once two seconds)	The Rx optical power of the ONT is lower than the optical receiver sensitivity. The ONT is not connected to optical fibers or does not receive optical signals.
5	Blinks quickly (twice per second)	Blinks quickly (twice per second)	The OLT detects that the device is a rogue ONT.
6	Blinks quickly (twice per second)	Blinks slowly (once two seconds)	The Rx optical power of the ONT does not within the range (-27 dBm to -8 dBm) of the Rx sensitivity.
7	Blinks slowly (once two seconds)	Blinks slowly (once two seconds)	The hardware is faulty.

Table 1-5 Indications of the PON and LOS LEDs

#### **Device parameters**

The device parameters include the ONT's size, weight, operating environment, and power parameters and equipment power consumption.

Table 1-6 HG8247H device parameters

Parameter	Specifications
Dimensions (length x width x height)	220 mm x 160 mm x 32 mm (without an external antenna)
Weight	About 1000 g
Working environment	Operating temperature: 0°C to +40°C
	Environment humidity: 5% RH to 95% RH (non-condensing)
	Pressure environment: 86 kPa to 106 kPa
	Altitude: 2000 m

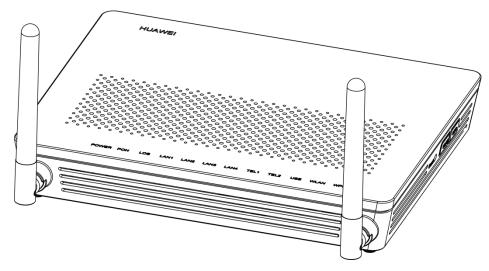
Parameter	Specifications
Power specifications	Power adapter input: 100 V AC to 240 V AC, 50 Hz to 60 Hz
	System power supply: 11 V DC to 14 V DC, 2 A
Power consumption	<ul><li>Static power consumption: 7.5 W</li><li>Maximum power consumption: 18 W</li></ul>

### 1.4.2 HG8245H

Introduced the appearance, interfaces, LEDs and device parameters of the HG8245H.

#### Appearance

#### Figure 1-7 Appearance of the HG8245H



#### **Port/Button**

Figure 1-8 and Figure 1-9 show the ports on the rear panel and side panel of the HG8245H respectively.

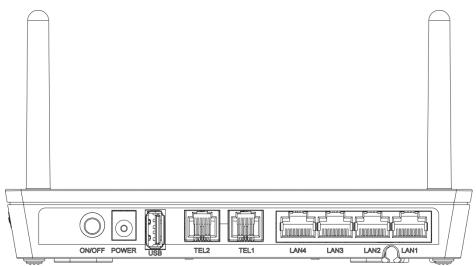
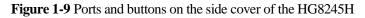


Figure 1-8 Ports and buttons on the rear panel of the HG8245H

**Table 1-7** Description of ports and buttons on the rear panel of the HG8245H

Port/Button	Function	
ON/OFF	Indicates the power button. It is used to power on or power off the device.	
POWER	Indicates the power port, used to connect to the power adapter or backup battery unit.	
USB	Indicates USB host port, used to connect to USB storage devices.	
TEL1-TEL2	Indicates VoIP telephone ports (RJ-11), used to connecting to the ports on telephone sets.	
LAN1–LAN4	Indicates auto-sensing 10/100/1000M Base-T Ethernet ports (RJ-45), used to connect to PCs or IP set-top boxes (STBs).	



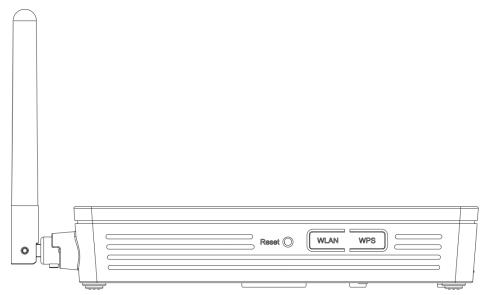
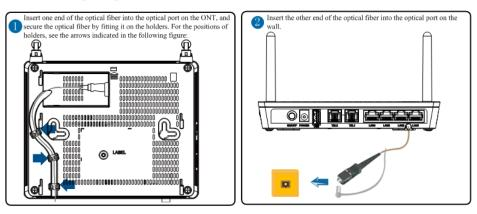


Table 1-8 Description of ports and buttons on the side cover of the HG8245H

Port/Button	Function	
Reset	Indicates the reset button. Press the button for a short time to reset the device; press the button for a long time (longer than 10s) to restore the device to the default settings and reset the device.	
WLAN	Indicates the WLAN button, used to enable or disable the WLAN function.	
WPS	Indicates the WLAN protected setup.	

Figure 1-10 shows optical ports on the HG8245H.

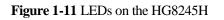
#### Figure 1-10 Optical ports on the HG8245H

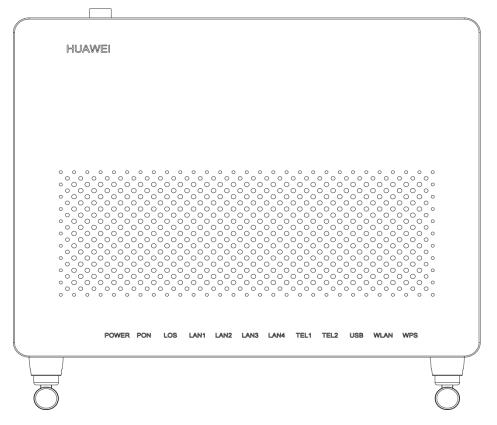


Port/Button	Function	
OPTICAL	Indicates an optical port. The optical port is equipped with a rubber plug and is connected to an optical fiber for upstream transmission. The type of the optical connector connected to the OPTICAL port is SC/APC.	

 Table 1-9 Description of optical ports on the HG8245H

#### LEDs





LED	Description	Status	Description
POWER	Power supply LED	Always on	The device is powered on.
FOWER		Off	The power supply is cut off.
PON	Authentication LED	See Table 1-11.	

LED	Description	Status	Description
LOS	Connection LED	See Table 1-11.	
		Always on	The Ethernet connection is in the normal state.
LAN1–LAN4	Ethernet port LED	Blinking	Data is being transmitted on the Ethernet port.
		Off	The Ethernet connection is not set up.
		Always on	The HG8245H is registered with the softswitch but no service flows are transmitted.
TEL1-TEL2	Voice telephone port	Blinking	Service flows are transmitted.
LED	Off	The HG8245H is not powered on or fails to be registered to the softswitch.	
USB USB port LED	Always on	The USB port is connected and is working in the host mode, but no data is transmitted.	
	Blinks quickly (twice per second)	Data is being transmitted on the USB port.	
	Off	The system is not powered on or the USB port is not connected.	
WLAN WLAN LED	Always on	The WLAN function is enabled.	
	WLAN LED	Blinking	Data is being transmitted on the WLAN port.
		Off	The WLAN function is disabled.
		Always on	The WPS function is enabled.
WPS	WPS LED	Blinking	A Wi-Fi terminal is accessing the system.
		Off	The WPS function is disabled.

#### Table 1-11 Indications of the PON and LOS LEDs

No.	LED Status		Description	
110.	PON	LOS	Description	
1	Off	Off	The ONT is disabled by the OLT.	

No.	LED Status		Description
NO.	PON	LOS	Description
2	Blinks quickly (twice per second)	Off	The ONT is attempting to set up a connection to the OLT.
3	Always on	Off	The connection between the ONT and the OLT is set up.
4	Off	Blinks slowly (once two seconds)	The Rx optical power of the ONT is lower than the optical receiver sensitivity. The ONT is not connected to optical fibers or does not receive optical signals.
5	Blinks quickly (twice per second)	Blinks quickly (twice per second)	The OLT detects that the device is a rogue ONT.
6	Blinks quickly (twice per second)	Blinks slowly (once two seconds)	The Rx optical power of the ONT does not within the range (-27 dBm to -8 dBm) of the Rx sensitivity.
7	Blinks slowly (once two seconds)	Blinks slowly (once two seconds)	The hardware is faulty.

#### **Device parameters**

The device parameters include the ONT's size, weight, operating environment, and power parameters and equipment power consumption.

Table 1-12 HG8245H device parameters

Parameter	Specifications
Dimensions (length x width x height)	176 mm x 138.5 mm x 28 mm (without an external antenna)
Weight	About 500 g
Working environment	Operating temperature: 0°C to +40°C
	Environment humidity: 5% RH to 95% RH (non-condensing)
	Pressure environment: 86 kPa to 106 kPa
	Altitude: 2000 m
Power specifications	Power adapter input: 100 V AC to 240 V AC, 50 Hz to 60 Hz

Parameter	Specifications
	System power supply: 11 V DC to 14 V DC, 2 A
Power consumption	<ul> <li>Static power consumption: 5 W</li> <li>Maximum power consumption: 15.5 W</li> </ul>

# **2** Product Functions and Features

This chapter describes the key characteristics of the V300R013C00 version supported by the ONT.

Туре	Features
GPON features	<ul> <li>Class B+ optical power budget</li> <li>Authentication modes of SN, password, and SN+password</li> </ul>
Gateway features	<ul> <li>NAT</li> <li>Internet, IPTV and VoIP services automatically bound to the ONT port</li> <li>Virtual Server, Port Trigger</li> <li>Port trigger and DMZ</li> </ul>
Broadband features	<ul> <li>Any port any service</li> <li>Smart pipe</li> <li>Intelligent hotspot</li> <li>IPv6 dual stack and DS-Lite</li> </ul>
Voice features	<ul> <li>Session Initiation Protocol (SIP), H.248</li> <li>Voice media streams and signaling streams separation</li> </ul>
Multicast features	<ul><li>IGMP V2&amp;V3 snooping</li><li>Dynamically controllable multicast</li><li>IGMP proxy</li></ul>
Security features	<ul> <li>MAC address filtering, IP address filtering, URL address filtering</li> <li>Anti-DoS</li> </ul>
Device maintenance	<ul> <li>Local service configuration, query, and software upgrade on the webpage</li> <li>Automatic remote service provisioning, device management, and software upgrade through OMCI</li> </ul>

2 Product Functions and Features

Туре	Features	
	• Query of the information about the ONT optical transceiver	
	• Loop line test and circuit test	
	Intelligent monitoring	
Reliable features	• Dual system protection of the software	
Ethernet features	• VLAN filtering, VLAN transparent transmission	
	<ul> <li>VLAN N:1 aggregation and VLAN 1:1 switch</li> </ul>	
Power-saving features	Dynamic power adjustment	

#### 

For details about the features, see the *Feature Description*.

# **3** Product Highlights

#### 3.1 Comprehensive Triple Play Service

On the LAN side, the ONT provides abundant hardware ports to implement multiple access services, including the home network attached storage, Internet access, voice, and video services, providing users with the comprehensive triple play service.

#### 3.2 Quality CATV Service Transmission

The ONT provides the quality CATV service transmission through the CATV port.

#### 3.3 Secure and Reliable Wi-Fi Access

The ONT helps users build a secure and reliable wireless network based on the 802.11 b/g/n Wi-Fi access.

#### 3.4 Convenient Home Network Attached Storage and File Sharing Services

The ONT provides one USB port, which can be used to connect to a USB storage device to provide convenient home network attached storage and file sharing services.

#### 3.5 Secure and Powerful Gateway Functions

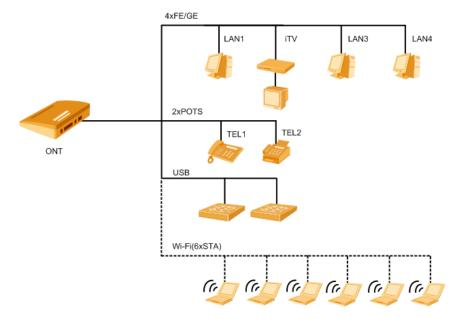
The ONT can function as a home gateway, which features the secure and powerful gateway functions.

# 3.6 Convenient Automatic Provisioning, Maintenance, and Management of the Remote Service

The ONT applies the TR-069 and OMCI management, manages terminal services without additional IP networks, which facilitates automatic provisioning, maintenance, and management of the remote service.

# 3.1 Comprehensive Triple Play Service

On the LAN side, the ONT provides abundant hardware ports to implement multiple access services, including the home network attached storage, Internet access, voice, and video services, providing users with the comprehensive triple play service.



#### Figure 3-1 Comprehensive Triple Play Service

#### 

- Each Ethernet port allows only 1 user access.
- Each TEL port allows only 1 user access.
- Each ONT is concurrently connected to 6 Wi-Fi terminals as recommended.
- ONTs of different models provide different ports.

# 3.2 Quality CATV Service Transmission

The ONT provides the quality CATV service transmission through the CATV port.

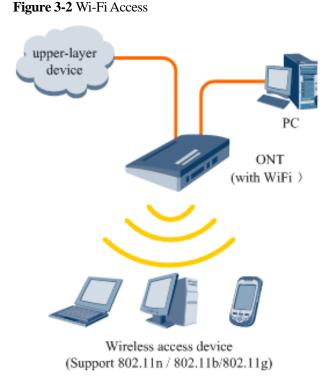
The CATV service transmission of the ONT has the following features:

- Controls and queries the status of the CATV port remotely.
- Connects to multiple through one CATV port.
- Supports the optical port of the APC type with a return loss larger than 60 dB, ensuring the quality of the CATV service.

Only HG8247H supports CATV.

# 3.3 Secure and Reliable Wi-Fi Access

The ONT helps users build a secure and reliable wireless network based on the 802.11 b/g/n Wi-Fi access.



The Wi-Fi access of the ONT has the following features:

- Supports four SSIDs. The user can select different wireless networks by setting different SSIDs.
- Compatible with IEEE 802.11b/802.11g/802.11n, passing the authentication of Wireless Fidelity (Wi-Fi) Alliance and featuring good compatibility with other WLAN devices.
- Supports multiple authentication and encryption modes, providing users with the secure and reliable wireless access.

# **3.4 Convenient Home Network Attached Storage and File Sharing Services**

The ONT provides one USB port, which can be used to connect to a USB storage device to provide convenient home network attached storage and file sharing services.

The USB storage function of the ONT has the following features:

- The USB port supports Universal Plug and Play (UPnP) and hot plugging.
- The USB function can be configured on the local Web page, which facilitates home network attached file sharing.
- The USB port implements the FTP client for home storage, that is, downloading files from the FTP server in a public network to the USB storage device.

# 3.5 Secure and Powerful Gateway Functions

The ONT can function as a home gateway, which features the secure and powerful gateway functions.

The gateway features of the ONT are as follows:

- Forwarding rate up to 900 Mbit/s (IPv4) or 500 Mbit/s (IPv6), meeting service requirements for a high quality.
- Functioning as a DHCP server or a DHCP client, meeting various requirements in different scenarios.
- Configuration of anti-DoS attack, MAC address filtering, IP address filtering, URL address filtering, firewall, and ONT ACL, making the ONT more secure and reliable when it functions as a gateway.

# **3.6 Convenient Automatic Provisioning, Maintenance, and Management of the Remote Service**

The ONT applies the TR-069 and OMCI management, manages terminal services without additional IP networks, which facilitates automatic provisioning, maintenance, and management of the remote service.

The remote service management of the ONT has the following features:

- Supports configuring the global profile and issuing the XML configuration file on the NMS. To provision ONT services in batches and adjust the network, only a few changes are required.
- Supports user-defined upgrade policies configured through the NMS. The device is automatically upgraded after being powered on and no manual operation is required.
- Supports remote performance management of the ONT through the NMS. By collecting the performance data, the network performance exception can be monitored in real time.
- Supports remote fault locating of the ONT through the NMS. Through alarm reporting and remote loopback diagnosis, the fault can be located remotely, which decreases the maintenance cost.

# **4** Port Specifications

This section describes the interface indicators parameter of the ONT.

4.1 GPON Port Specifications

This topic describes specifications and standards compliance of the GPON interfaces.

4.2 FE Port Specifications

This topic describes the specifications and standards compliance of Fast Ethernet (FE) ports.

4.3 GE Port Specifications

This topic describes the specifications and standards compliance of Gigabit Ethernet (GE) ports.

4.4 POTS port

This topic describes the specifications and standards for the plain old telephone service (POTS) port supported by the ONT.

#### 4.5 CATV Port Specifications

This topic describes the specifications of cable TV (CATV) ports.

4.6 USB Port

This topic describes the specifications of the USB port on the ONT.

4.7 Wireless Network Access

This topic describes the wireless network access indicators of the ONT.

## **4.1 GPON Port Specifications**

This topic describes specifications and standards compliance of the GPON interfaces.

#### Table 4-1 GPON port specifications

Parameter	Specifications
Transmission rate	Rx: 2.488 Gbit/s

Parameter	Specifications
	Tx: 1.244 Gbit/s
Connector	SC/APC
Maximum reach	20 km
Standard compliance	ITU-T G.984.2 CLASS B+
Center wavelength	Tx: 1310 nm
	Rx: 1490 nm
Tx optical power	0.5 dBm to 5.0 dBm
Extinction ratio	> 10 dB
Minimum receiver sensitivity	-27 dBm
Maximum overload optical power	-8 dBm

# **4.2 FE Port Specifications**

This topic describes the specifications and standards compliance of Fast Ethernet (FE) ports.

Parameter	Specifications
Connector type	RJ-45
Port rate	10 Mbit/s or 100 Mbit/s
Maximum transmission distance	100 m
Working mode	Auto-adaptive 10 Mbit/s or 100 Mbit/s
Cable specifications	Category 5 UTP
Compliant standard	IEEE 802.3i
	IEEE 802.3u

# 4.3 GE Port Specifications

This topic describes the specifications and standards compliance of Gigabit Ethernet (GE) ports.

 Table 4-3 Specifications of a GE port

Parameter	Specifications
Connector type	RJ-45
Port rate	10 Mbit/s, 100 Mbit/s, or 1000 Mbit/s
Maximum transmission distance	100 m
Working mode	Auto-adaptive 10 Mbit/s, 100 Mbit/s or 1000 Mbit/s
Cable specifications	Category 5 UTP
Compliant standard	IEEE 802.3i IEEE 802.3u IEEE 802.3ab

# 4.4 POTS port

This topic describes the specifications and standards for the plain old telephone service (POTS) port supported by the ONT.

Table 4-4 POTS Port Specifications

Parameter	Specifications
Connector type	RJ-11
Transmission rate	64 kbit/s
Cable type	Twisted pair
Line coding	Pulse code modulation (PCM)
Frame protocol	Time division multiplexing (TDM)
Standard compliance	ITU-T Q.551 ITU-T Q.552

# 4.5 CATV Port Specifications

This topic describes the specifications of cable TV (CATV) ports.

Table 4-5 Specifications of a CATV port

Parameter	Specifications
Connector type	F-type
Bandwidth	54-870 MHz
Output resistance	75 ohms
Cable specifications	CATV cable

#### 

Only HG8247H supports CATV.

# 4.6 USB Port

This topic describes the specifications of the USB port on the ONT.

Table 4-6 Specifications of the USB port

Parameter	Specification
Transmission rate	480 Mbit/s
Support type	USB 2.0 HOST and USB 1.1

# **4.7 Wireless Network Access**

This topic describes the wireless network access indicators of the ONT.

Table 4-7 Wi	ireless network a	access indicators
--------------	-------------------	-------------------

Parameter	Indicator	
Standards compliance	802.11b/g/n	
Specification	<ul> <li>4 SSIDs</li> <li>13 working channels</li> <li>Automatic rate adjustment</li> <li>Transmit power adjustment</li> </ul>	
Authentication	Open system and shared key	
Encryption	<ul> <li>64-bit and 128-bit WEP encryption</li> <li>WPA-PSK, WPA2-PSK, WPA, WPA2, AES, and TKIP</li> </ul>	

# A Acronyms and Abbreviations

A	
AES	Advanced Encryption Standard
ALG	Application Level Gateway
<u>B</u>	
BRAS	Broadband Remote Access Server
<u>D</u>	
DBA	Dynamic Bandwidth Assignment
DHCP	Dynamic Host Configuration Protocol
DMZ	Demilitarized Zone
DNS	Domain Name Server
DTMF	Dual Tone Multi-Frequency
DoS	Denial of Service
<u>F</u>	
FEC	Forward Error Correction
FoIP	FAX over IP
FTTH	Fiber To The Home
<u>G</u>	
GPON	Gigabit-capable Passive Optical Network
Ī	
IGMP	Internet Group Management Protocol
<u>M</u>	
MoIP	Modem over IP
<u>N</u>	

NAPT	Network Address and Port Translation
NAT	Network Address Translation
NMS	Network Management System
<u>0</u>	
OAM	Operations, Administration, and Maintenance
OLT	Optical Line Terminal
OMCI	Optical Network Termination Management and Control Interface
ONT	Optical Network Terminal
<u>P</u>	
PLOAM	Physical Layer OAM
PON	Passive Optical Network
PSTN	Public Switched Telephone Network
<u>R</u>	
RTCP	Real-time Transport Control Protocol
RTP	Real-time Transport Protocol
<u>S</u>	
SIP	Session Initiation Protocol
SSID	Service Set Identifier
STB	Set Top Box
<u>T</u>	
ТКІР	Temporal Key Integrity Protocol
<u>U</u>	
UPnP	Universal Plug and Play
<u>V</u>	
VLAN	Virtual Local Area Network
VoIP	Voice over IP
W	
WLAN	Wireless Local Area Network
WEP	Wired Equivalent Privacy
WPA	Wi-Fi Protected Access
WPS	Wi-Fi Protected Setup